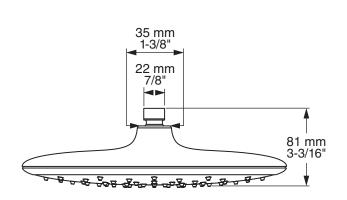
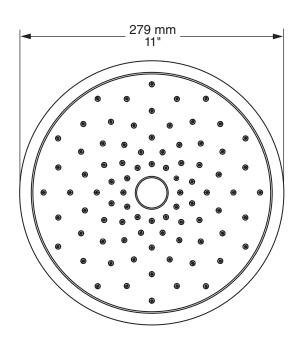


MODEL NUMBER:

□ 9035.001- Spectra+[™] 11" Rain Shower





GENERAL DESCRIPTION:

11" (280 mm) showerhead. Single function Drench spray. Includes pressure compensating flow control device. Brass ball joint. Easy clean spray nozzles. 1/2" NPT connection. 2.5 gpm/9.5 L/min. maximum flow rate.

PRODUCT FEATURES:

Drench Spray: Gives the user a drenching shower similar to a rain downpour.

Pressure Compensating Flow Control Device: Provides consistent flow over a wide pressure range.

Easy Clean Spray Nozzles: Easily clean lime and calcium build up.

SUGGESTED SPECIFICATION

Showerhead shall have a Drench spray and brass ball joint. Showerhead shall have a pressure compensating control device. Fitting shall be American Standard Model # 9035.001.____.

© 2017 AS America, Inc. 8/17

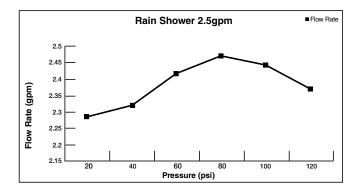


SPECTRA+ RAIN™ 1-FUNCTION RAIN SHOWER

CODES AND STANDARDS

These products meet or exceed the following codes and standards:

ASME A112.18.1 CSA B125.1



		Finish Options			
Dwadwat		Polished Chrome	Brushed Nickel	Polished Nickel (PVD)	Legacy Bronze
Product Number	Description	002	295	013	278
9035.001	Spectra+ [™] 1 function 11" Rainshower.				

Showerhead Accessories						
Product Number	Description					
1660.103	3" Ceiling Mount Shower Arm					
1660.186	6" Ceiling Mount Shower Arm					
1660.190	12" Ceiling Mount Shower Arm					
1660.194	12" Wall Mount Right Angle Shower Arm					
1660.118	18" Wall Mount Right Angle Shower Arm					
1660.191	Square Shower Arm Escutcheon	O				

PART OF LIXIL

© 2017 AS America, Inc. 8/17